

FLOOR PLANS PROTOTYPE "AS BUILT" SLEEPING CABIN

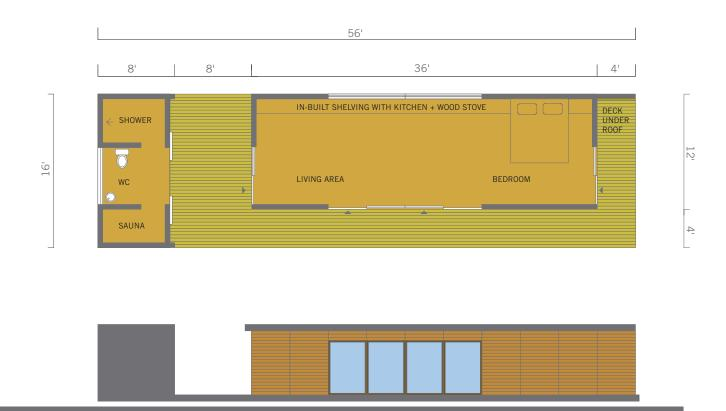


STATISTICS

288 SQ.FT. MAIN CABIN 120 SQ.FT. WC + SAUNA + SHOWER 280 SQ.FT. OUTSIDE DECK



FLOOR PLANS PROTOTYPE 1A



STATISTICS

436 SQ.FT. MAIN CABIN 120 SQ.FT. CABANA 340 SQ.FT. OUTSIDE DECK



FLOOR PLANS PROTOTYPE 1B



STATISTICS

436 SQ.FT. MAIN CABIN 120 SQ.FT. CABANA 340 SQ.FT. OUTSIDE DECK



FLOOR PLANS PROTOTYPE 1C



STATISTICS

436 SQ.FT. MAIN CABIN 120 SQ.FT. WC + SAUNA + SHOWER 340 SQ.FT. DECK OUTSIDE



FLOOR PLANS PROTOTYPE 1D



STATISTICS

436 SQ.FT. MAIN CABIN 120 SQ.FT. WC + SAUNA + SHOWER 340 SQ.FT. OUTSIDE DECK

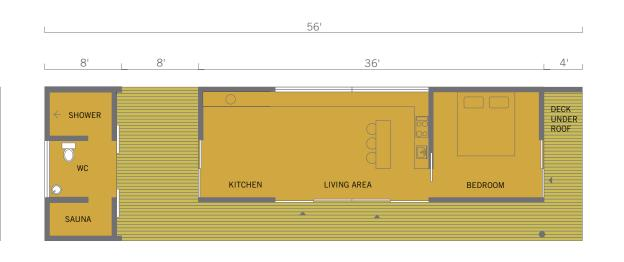
12

4

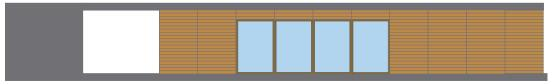


FLOOR PLANS PROTOTYPE 1E

 16^{-}



ROOF COVERING

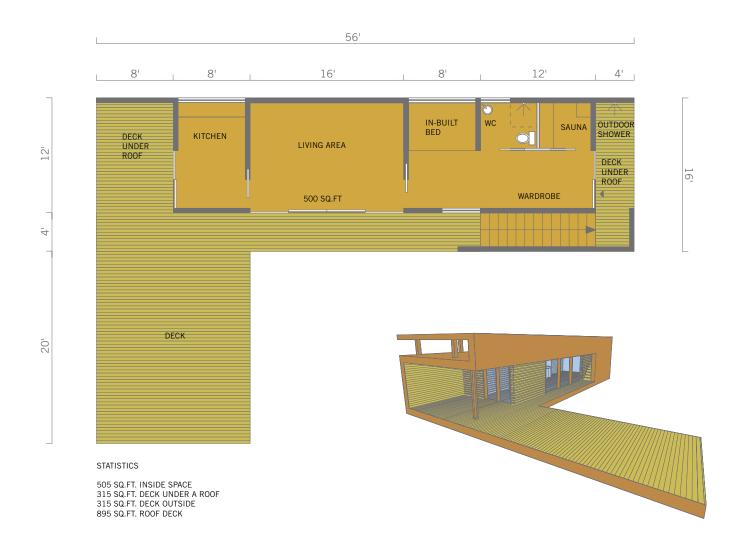


STATISTICS

436 SQ.FT. MAIN CABIN 120 SQ.FT. WC + SAUNA + SHOWER 340 SQ.FT. OUTSIDE DECK

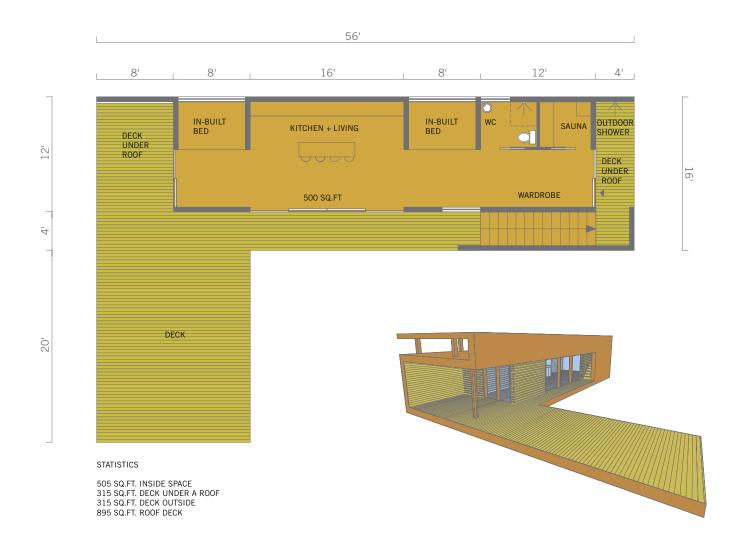


FLOOR PLANS PROTOTYPE 2A



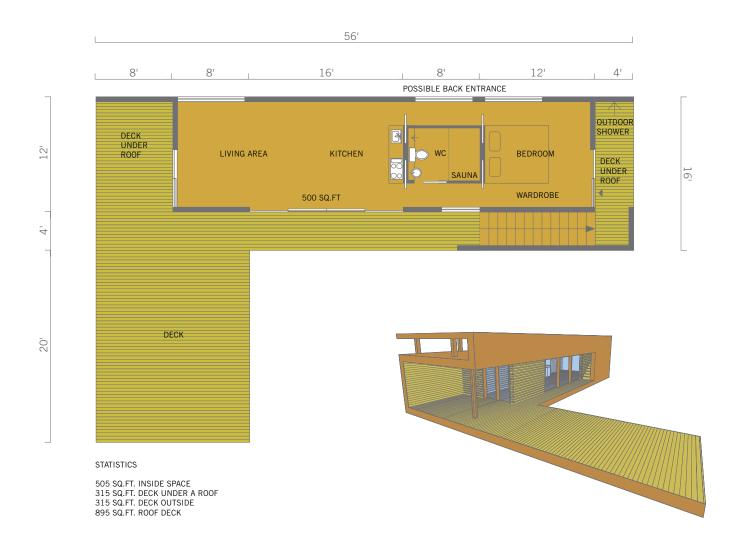


FLOOR PLANS PROTOTYPE 2B



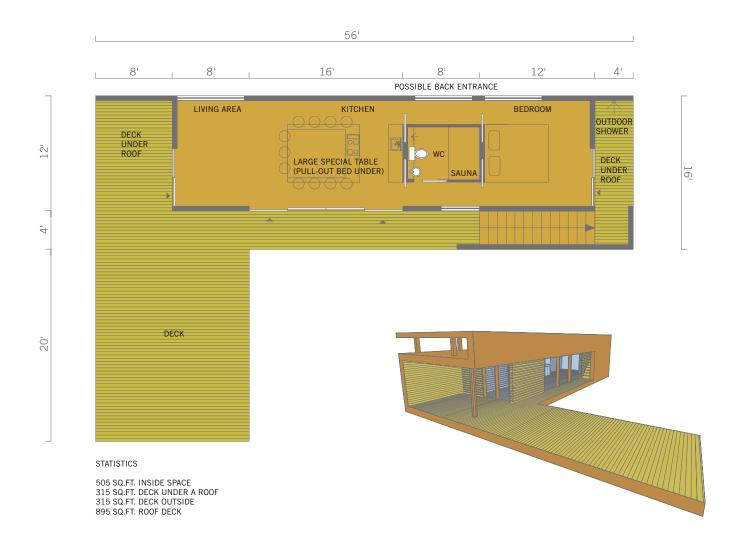


FLOOR PLANS PROTOTYPE 2C





FLOOR PLANS PROTOTYPE 2D





FLOOR PLANS PROTOTYPE 3A



STATISTICS

704 SQ.FT. MAIN CABIN 310 SQ.FT. 2 BEDROOM POD 340 SQ.FT. DECK OUTSIDE

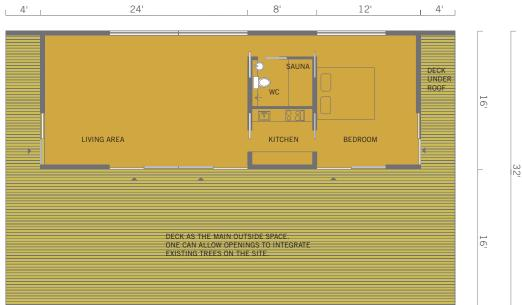


FLOOR PLANS PROTOTYPE 4A



STATISTICS

704 SQ.FT. MAIN CABIN 960 SQ.FT. DECK OUTSIDE

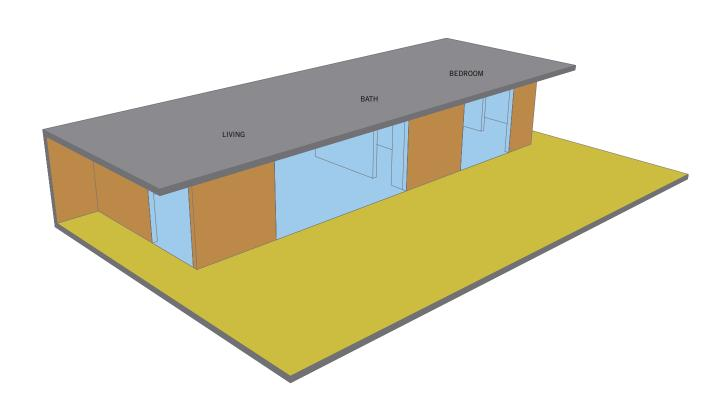






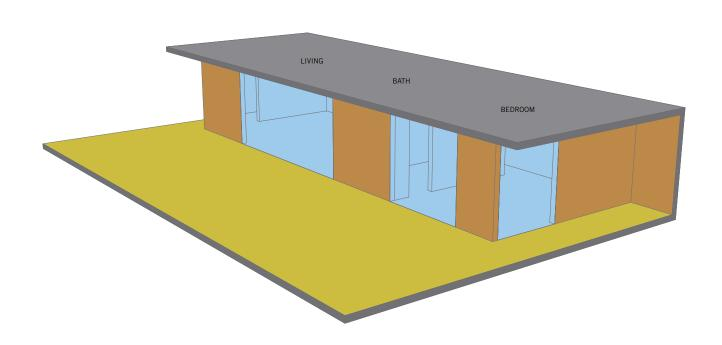


PERSPECTIVES PROTOTYPE 4A



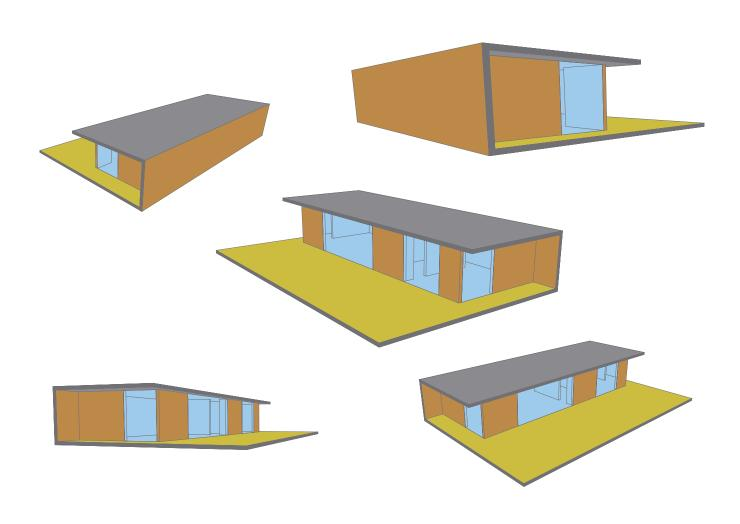


PERSPECTIVES PROTOTYPE 4A





PERSPECTIVES PROTOTYPE 4A



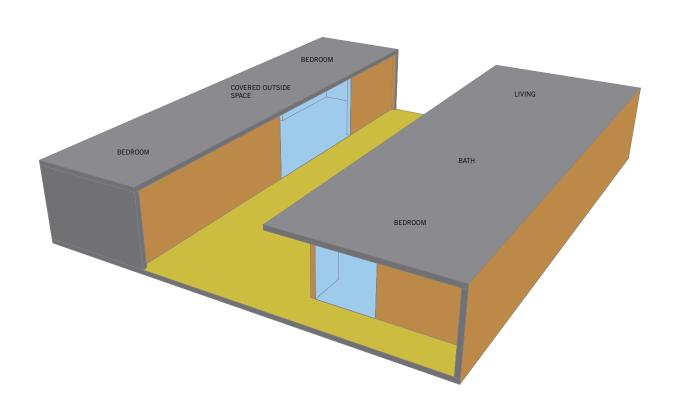


FLOOR PLANS PROTOTYPE 4B



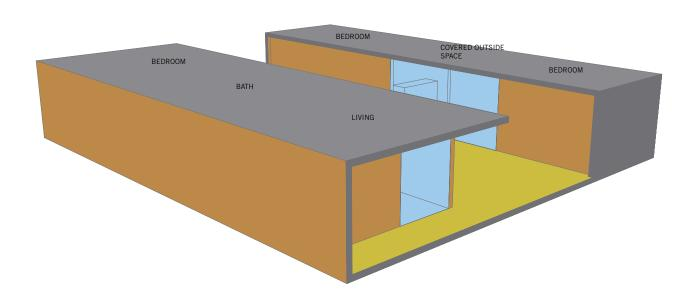


PERSPECTIVES PROTOTYPE 4B





PERSPECTIVES PROTOTYPE 4B





PERSPECTIVES PROTOTYPE 4B

